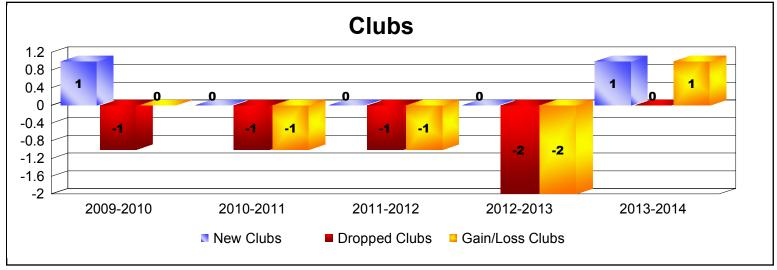
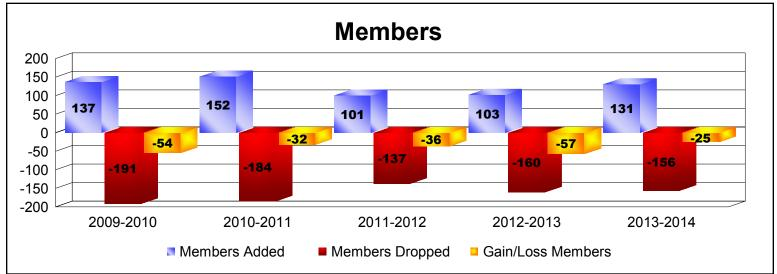
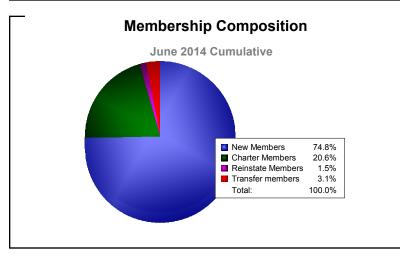
District 7 L

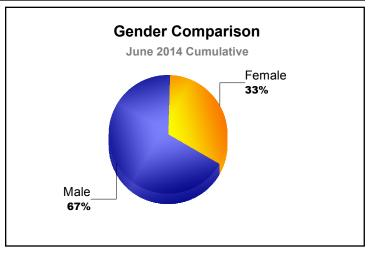
As of June 2014 Cumulative

Year	New Clubs	Dropped Clubs	Gain/ Loss Clubs	New Members	Charter Members	Reinstate Members	Transfer Members	Total Member Added	Total Members Dropped	Gain/ Loss Members
2009-2010	1	-1	0	91	37	5	4	137	-191	-54
2010-2011	0	-1	-1	139	0	12	1	152	-184	-32
2011-2012	0	-1	-1	95	0	3	3	101	-137	-36
2012-2013	0	-2	-2	97	0	2	4	103	-160	-57
2013-2014	1	0	1	98	27	2	4	131	-156	-25
Average	0	-1	-1	104	13	5	3	125	-166	-41









MBR0065 Page 1 of 1 9/2/2014 12:31:58PM